

# SUBMITTAL DATA FORM

# Job Name Location Purchaser Order No. Engineer Unit No. Model No. Unit Designation Performance Data Certified By:



# CPG SERIES 3- to 6-Ton Self-Contained Packaged Gas/Electric with R-410A

#### **Standard Features**

- R-410A chlorine-free refrigerant
- High-efficiency scroll compressor
- Patented TuffTube™ dual-diameter tubular heat exchanger
- Copper tube/aluminum fin coils
- Contactor with lugs
- · High-capacity, steel-cased filter dryer
- · Single-point entry
- 24-volt terminal strip
- Convertible
- · Easy to service
- Built-in filter rack with standard 2" filters
- · Bottom utility entry
- · ARI Certified; ETL Listed

#### **Cabinet Features**

- Heavy-gauge, galvanized-steel cabinet with UV-resistant powder-paint finish
- · Full Perimeter Rail
- Curb Fit

#### Contents

Performance Data
Accessories List
Certified Dimensions
Individual Accessories Dimensions















 $<sup>{\</sup>small * Complete warranty \ details \ available \ from \ your \ local \ dealer \ or \ at \ www.goodmanmfg.com.}$ 

# Performance Data

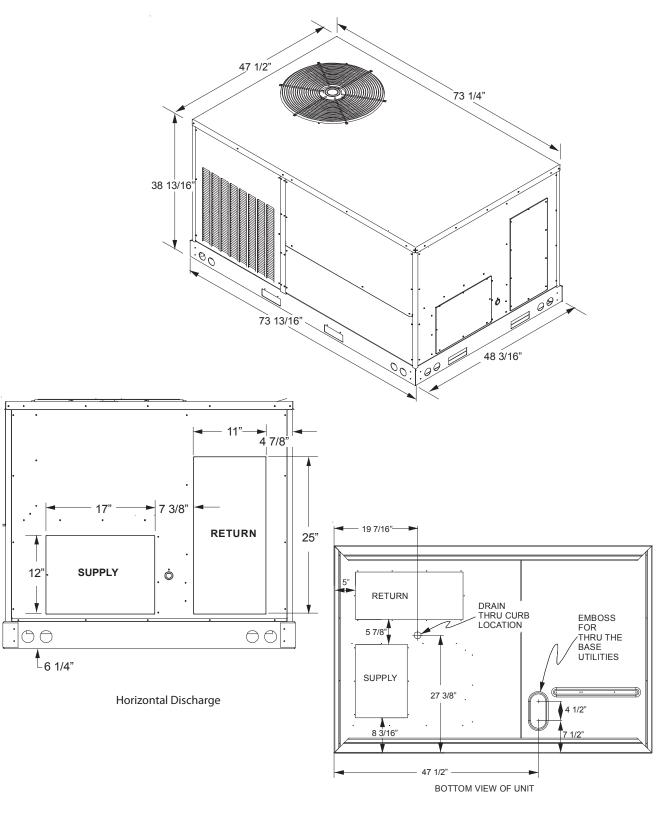
Cooling Performand	ce
Tota Capacity	MBH
Sensible Capacity	MBH
Outdoor Design TMP	°F DB/WI
Air Temp entering	
Evaporator Coil	°F
Power Input Required	kW
(less blower motor)	
Heating Performand	e
Total Heating Capacity	kW
	BTU/h
Supply Air Blower Perfor	manco
Supply Air Blower Perfor	mance
	mance CFM
Total Supply Air  Ext. Static Pressure	CFM
Total Supply Air  Ext. Static Pressure	CFM
Total Supply Air  Ext. Static Pressure  Blower Speed	CFM
Total Supply Air  Ext. Static Pressure  Blower Speed  Power Output Required	CFM IWG RPM
Total Supply Air  Ext. Static Pressure  Blower Speed  Power Output Required  Motor Ratings	CFM IWG RPM BHP
Total Supply Air  Ext. Static Pressure  Blower Speed  Power Output Required  Motor Ratings	CFM IWG RPM BHP HP
Total Supply Air  Ext. Static Pressure  Blower Speed  Power Output Required  Motor Ratings  Power Input Required	CFM IWG RPM BHP HP kW
Total Supply Air  Ext. Static Pressure  Blower Speed  Power Output Required  Motor Ratings  Power Input Required  Electrical Data	CFM IWG RPM BHP HP kW
Total Supply Air  Ext. Static Pressure  Blower Speed  Power Output Required  Motor Ratings  Power Input Required  Electrical Data  Power Supply	CFM IWG RPM BHP HP kW

JOB NAME LOCATION

# ACCESSORIES LIST (DETAILED SPECIFICATIONS BEGIN ON PAGE 6.)

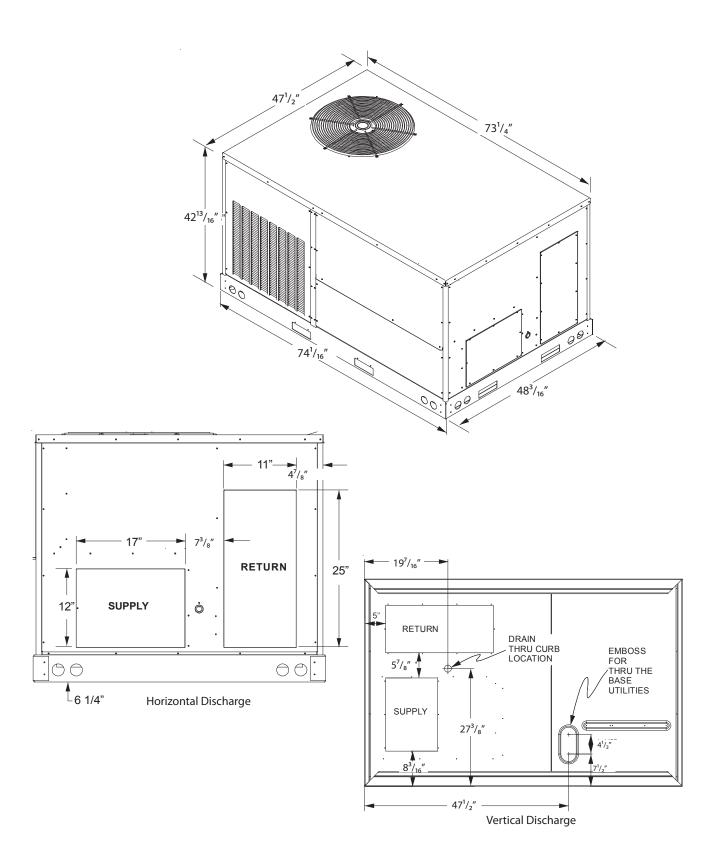
ITEM #	Description	FITS MODEL SIZES	PACKAGE DIMENSIONS (")	SHIP WEIGHT (LBS.)
14CURB3672B	Roof Curb – 14"Tall	3-6 tons	16 x 6 x 76	119
25FD3672	25% Manual Fresh Air Damper	3-6 tons	13 x 15½ x 27	11
25MFD3672	25% Motorized Fresh Air Damper	3-6 tons	13 x 15½ x 27	12
BRD3672	Horizontal Barometric Relief Damper	3-6 tons	15 x 15 x 20	8
CDK4872	Concentric Duct Kit	4-6 tons	25 x 48 x 16	35
DNECONGS3672B	Downflow Economizer	3-6 tons	43 x 20 x 24	75
DNECONGS3672B-NR	Downflow Economizer w/o Barometric Relief	3-6 tons	43 x 20 x 24	75
DNSQRRND4872B	Downflow Square-to-Round Adapter 18" Round	4-6 tons	13 x 33 x 10	11
DNBBS3672B	Burglar Bar Sleeves Includes Supply & Return	3-6 tons	41 x 18 x 13	45
GHRC-1	Hurricane Restraint Clip	All Models	10 x 5 x 4	4
HAILGD04	Condenser Coil Hail Guard	6 tons	41 x 37 x 3	27
HA-02	High-Altitude Kit	All Models	5.4 x 4.6 x 4.1	1.7
HSKT072B	High-Static Kit	6 tons	20 x 71/4 x 83/4	40
HZECONGS3672B	Horizontal Economizer	3-6 tons	16½ x 21½ x 36	75
LAKT01	Low-Ambient Kit	3-6 tons	6×6×6	3
LPM-05	LP Conversion Kit	3-6 tons	4¼ x 6¼ x 4½	1
PE36722B	Power Exhaust 208/230v CPX Unit	3-6 tons	37 x 18 x 16	35
PE36724B	Power Exhaust 460v CPX Unit	3-6 tons	37 x 18 x 16	35

# Dimensions — 3- to 5-Ton Models

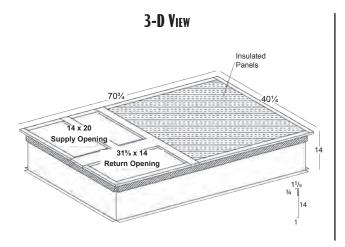


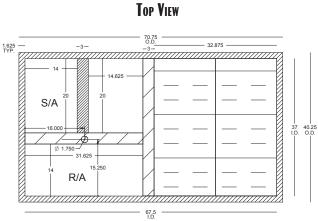
Vertical Discharge

# Dimensions — 6-Ton Models



## **ROOF CURB — #14CURB3672B**





#### **SPECIFICATIONS**

- 18-Gauge Construction
- 1 x 4 Wood Nailer attached to top of the curb
- Shipped knocked down with all hardware
- · Gasket included
- Bed-Rail style corners

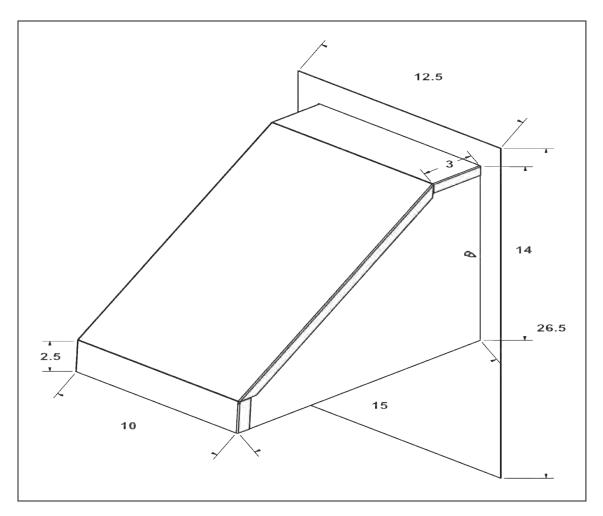
Note: outside duct dimension should be ½" less than opening dimensions above.

#### No CURB ADAPTER REQUIRED WHEN REPLACING CARRIER & BRYANT MODELS

No curb adapter is required when replacing an existing Carrier or Bryant RTU with a Goodman RTU in these situations; the footprints and locations of the return and supply duct work match.

New Unit	Existing Carrier	Existing Bryant
3 to 6 Tons CPC, CPG, CPH	48/50 TJ, LJ, DJ, QJ 48/50 TM, HJ 004 - 007	580C-D, 558C-D, 548C-D 580F, 558F, 581B 036 - 072

# Manual Fresh Air Damper — #25FD3672 Motorized Fresh Air Damper — #25MFD3672



#### **S**PECIFICATIONS

#### **Manual Damper**

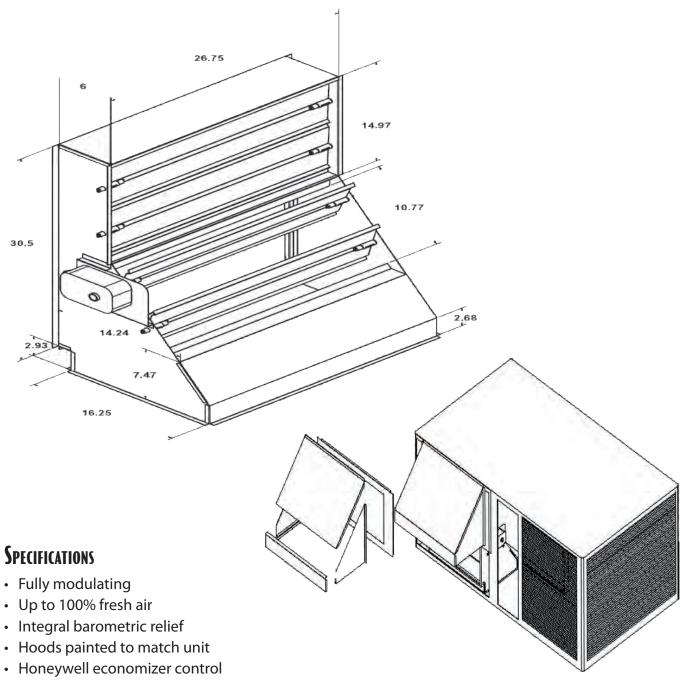
- Provides up to 25% fresh air
- Locking selection knob provides constant opening
- Painted to match the unit
- Fits all 3- to 5-ton package units in all fuels

#### **Motorized Damper**

- 24 VAC Damper motor with spring return
- Fully assembled and factory wired
- Painted to match the unit
- Fits all 3- to 5-ton package units in all fuels

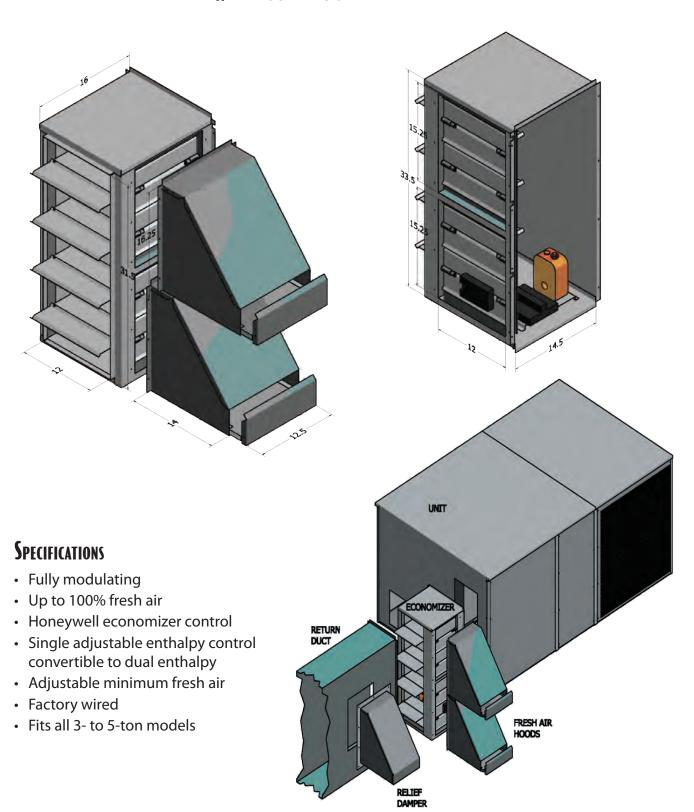
JOB NAME LOCATION

# DOWNFLOW ECONOMIZER — #DNECON\*\*3672B



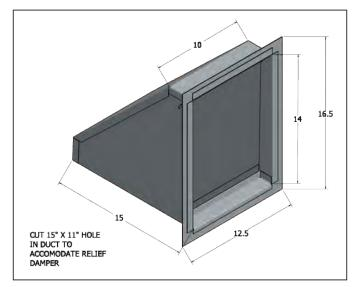
- Single adjustable enthalpy control convertible to dual enthalpy
- Adjustable minimum fresh air
- Factory wired
- Fits all 3- to 5-ton models

# Horizontal Economizer — #HZECON\*\*3672B

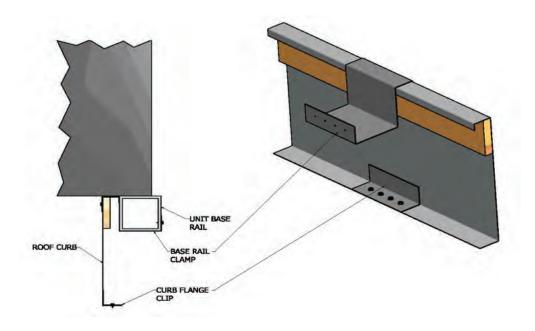


# BAROMETRIC RELIEF DAMPER —

#BRD3672



## HURRICANE RESTRAINT CLIP — GHRC-1



#### **S**PECIFICATIONS

- 14-gauge construction
- · Location and quantity of clips dictated by unit need
- Clips are fastened to the unit and curb using sheet-metal screws
- · Seismic angle is fastened with approved fastener

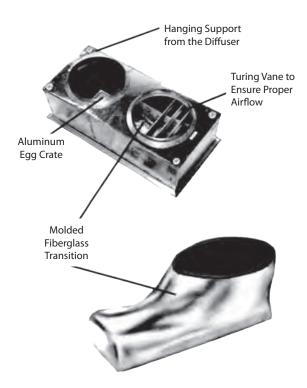
# CONCENTRIC DUCT KIT — #CDK36 / #CDK4872



Light Commercial T-Bar Ceiling



Commercial T-Bar Ceiling

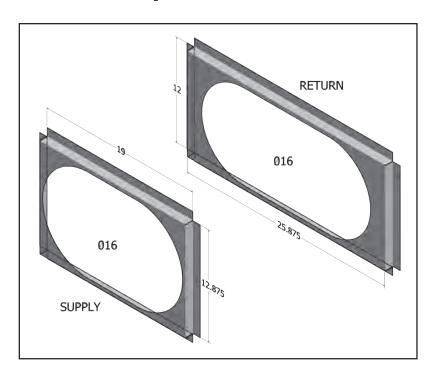


#### **S**PECIFICATIONS

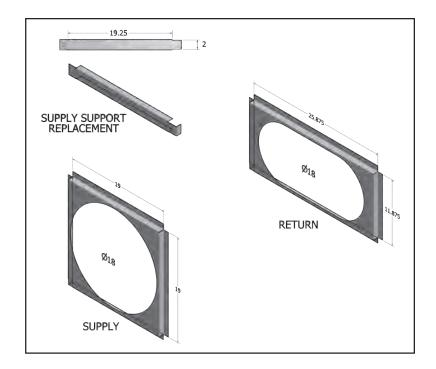
- All-aluminum diffuser with aluminum return air egg crate
- Built-in anti-sweat gasket
- Molded fiberglass transition (through five tons)
- Built-in hanging supports
- Diffuser box constructed of fiberglass duct board (through 7½ tons) or sheet metal

JOB NAME LOCATION

# 3-Ton Square-to-Round — #DNSQR36



# 4- to 6-Ton Square-to-Round — #DNSQR4872







SF-CPG36-72